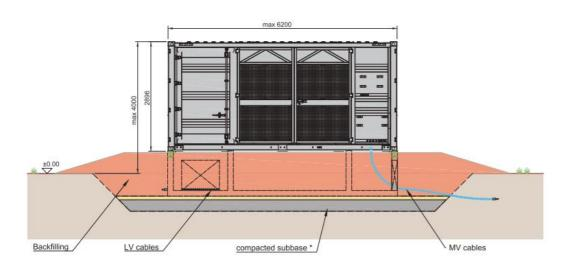
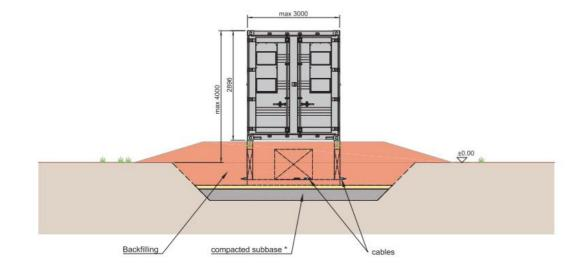

Elevation - front view



2 Elevation - side view



3 Top view of transformer



- All dimensions in mm
- External appearance depending on transformer manufacturer
- Exterior color of the transformer according to customer specific requirements
- *) To be determined on the basis of the total weight, the cellar design and the soil assessment

PRESTON HILL SOLAR FARM

Typical Transformer Unit

Figure 5

NOTES

- External finish to be agreed with the LPA prior to construction
- This drawing is for planning purposes only and is not to be used for construction.

